

Guide to Download Capital Gain Statement from CAMS

India's Biggest Tax Platform

15,00,000

me Tax Filers Business

1,50,000

Tax Consultants

Introduction

Capital gains are profits one earns from the sale of assets such as stocks, mutual funds and real estate. The gains will be classified as short term or long term based on how long they have been held.

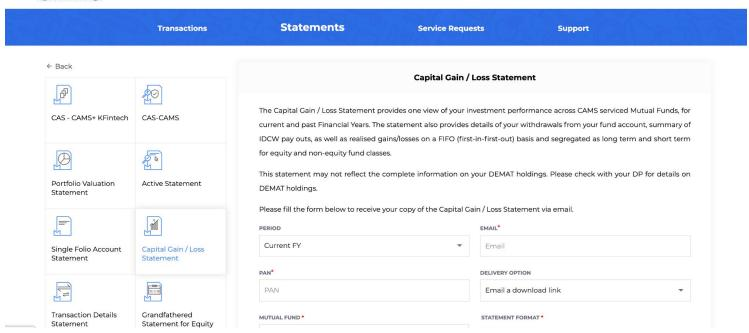
Instead of manually entering the details you can simply upload a "Capital Gains / Loss Statement" that is a consolidation of your investment performance, capital gains and income using CAMS for the current and last financial years.

This guide covers the step by step procedure to fetch this gain statement from the CAMS website and uploading the same on ClearTax.

2

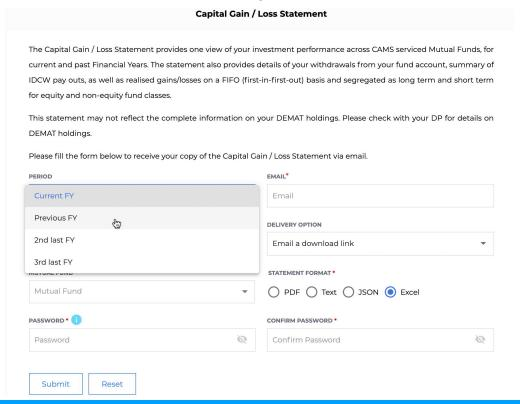
Step 1: Go to https://www.camsonline.com/Investors/Statements/Capital-Gain&Capital-Loss-statement

CAMS





Step 2: In Period, select the Financial Year (FY) for which you want to file for.





Step 3: Enter your personal **Email** address and **PAN**. The report will be sent to this email address.

current and past Financial Years. Th IDCW pay outs, as well as realised of for equity and non-equity fund class	e statement also provides o gains/losses on a FIFO (first ses.	vestment performance across CAMS serviced Mutual Fund letails of your withdrawals from your fund account, summ in-first-out) basis and segregated as long term and short your DEMAT holdings. Please check with your DP for deta
DEMAT holdings.		
Please fill the form below to receive	your copy of the Capital Ga	in / Loss Statement via email.
PERIOD	y	EMAIL*
Previous FY		
Previous FY	*	I
PAN*		DELIVERY OPTION
PAN*		DELIVERY OPTION Email a download link
		Email a download link
	•	Email a download link
MUTUAL FUND Mutual Fund PASSWORD • []	*	Email a download link STATEMENT FORMAT*

Canital Cain / Loss Statement

Step 4: From the Delivery option dropdown, select **Email an encrypted attachment**

	Capital Gain / Los	s Statement
current and past Financial Years. Th	ne statement also provides deta gains/losses on a FIFO (first-in-f	ment performance across CAMS serviced Mutual Funds, Is of your withdrawals from your fund account, summar, irst-out) basis and segregated as long term and short te
This statement may not reflect the DEMAT holdings. Please fill the form below to receive		DEMAT holdings. Please check with your DP for details Loss Statement via email.
PERIOD	EM	IAIL*
Previous FY	E M	AIL*
Previous FY	· [Email a download link
Previous FY	· [
Previous FY	· ·	Email a download link
Previous FY	· ·	Email a download link Email an encrypted attachment
Previous FY	\$ 1 ST	Email a download link Email an encrypted attachment

Step 5: In the Mutual Fund dropdown, Select **All Mutual Funds**.

Submit

Reset

Capital Gain / Loss Statement The Capital Gain / Loss Statement provides one view of your investment performance across CAMS serviced Mutual Funds, for current and past Financial Years. The statement also provides details of your withdrawals from your fund account, summary of IDCW pay outs, as well as realised gains/losses on a FIFO (first-in-first-out) basis and segregated as long term and short term for equity and non-equity fund classes. This statement may not reflect the complete information on your DEMAT holdings. Please check with your DP for details on DEMAT holdings. n / Loss Statement via email. All Mutual Funds EMAIL* ✓ Aditya Birla Sun Life Mutual Fund ✓ DSP Mutual Fund **DELIVERY OPTION** Franklin Templeton Mutual Fund Email an encrypted attachment ✓ HDFC Mutual Fund STATEMENT FORMAT * ✓ HSBC Mutual Fund O PDF O Text O JSON O Excel PASSWORD * CONFIRM PASSWORD * Confirm Password 9 Password

Step 6: Under Statement Format, Select **Excel**.

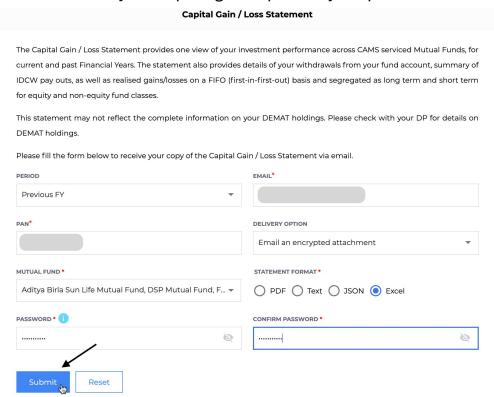
Capital Gain / Loss Statement The Capital Gain / Loss Statement provides one view of your investment performance across CAMS serviced Mutual Funds, for current and past Financial Years. The statement also provides details of your withdrawals from your fund account, summary of IDCW pay outs, as well as realised gains/losses on a FIFO (first-in-first-out) basis and segregated as long term and short term for equity and non-equity fund classes. This statement may not reflect the complete information on your DEMAT holdings. Please check with your DP for details on DEMAT holdings. Please fill the form below to receive your copy of the Capital Gain / Loss Statement via email. EMAIL* PERIOD Previous FY PAN* **DELIVERY OPTION** Email an encrypted attachment **MUTUAL FUND*** STATEMENT FORMAT O PDF O Text O JSON Excel Aditya Birla Sun Life Mutual Fund, DSP Mutual Fund, F... v PASSWORD • 6 CONFIRM PASSWORD * Confirm Password 9 Password Submit Reset

Step 7: Enter a desired password in PASSWORD and CONFIRM PASSWORD fields. The capital gains report will be password protected with the password you enter here.

	Capital Gain / L	oss Statement	
The Capital Cain / Lors Stateme	ent provides one view of your inv	estment performance across CAMS s	on icod Mutual Funds fo
		etails of your withdrawals from your f	
	·	in-first-out) basis and segregated as I	
for equity and non-equity fund	_	mi-mst-out) basis and segregated as i	ong term and short term
for equity and non-equity fund	Classes.		
This statement may not reflect	the complete information on yo	our DEMAT holdings. Please check w	ith your DP for details or
DEMAT holdings.			
Please fill the form below to rec	ceive your copy of the Capital Gai	n / Loss Statement via email.	
PERIOD		EMAIL*	
		EMAIL	
Previous FY	▼		
PAN*		DELIVERY OPTION	
		Email an encrypted attachment	*
MUTUAL FUND •		STATEMENT FORMAT *	
MUTUAL FUND • Aditya Birla Sun Life Mutual Fu	und, DSP Mutual Fund, F ▼	STATEMENT FORMAT • PDF Text JSON Solution	Excel
	und, DSP Mutual Fund, F ▼		Excel



Step 8: Click on **Submit**. You will receive your capital gain report on your personal email. Download the report.

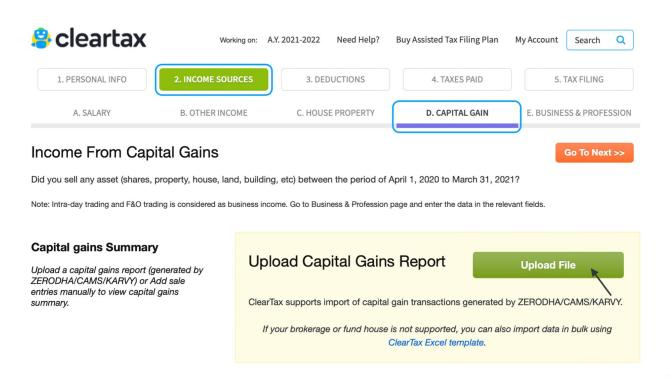


Step 9: We currently support .xlsx format, so when you download the file you open the file in Excel/Google Sheets and **Save as .xlsx**.

	Capital Gain /	Loss Statement	
The Capital Gain / Loss Statemer	nt provides one view of your in	vestment performance across CAMS serviced Mutual Fund	s, fo
current and past Financial Years.	The statement also provides of	letails of your withdrawals from your fund account, summa	ry c
IDCW pay outs, as well as realise	ed gains/losses on a FIFO (first	-in-first-out) basis and segregated as long term and short	tern
for equity and non-equity fund c	lasses.		
This statement may not reflect t	he complete information on v	our DEMAT holdings. Please check with your DP for detai	le oi
DEMAT holdings.	complete illioimation on j	oa. Belin ii nolaniga. Ficase oncok mariyoa. Bi nol acta.	
Please fill the form below to rece	ive your copy of the Capital Ga	in / Loss Statement via email.	
PERIOD		EMAIL*	
Previous FY	•		
PAN*		DELIVERY OPTION	
PAN*		Email an encrypted attachment	~
PAN*			~
PAN*			~
	nd, DSP Mutual Fund, F 🔻	Email an encrypted attachment	▼
MUTUAL FUND *	nd, DSP Mutual Fund, F 🕶	Email an encrypted attachment STATEMENT FORMAT •	•

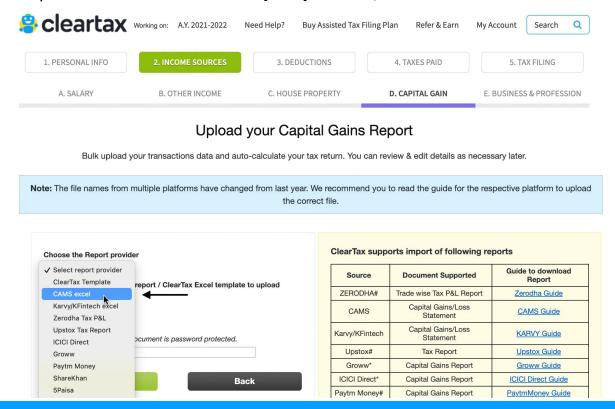


Step 10: Login into your cleartax account. Head over to **Income Sources** → **Capital Gains** and click on **Upload File**

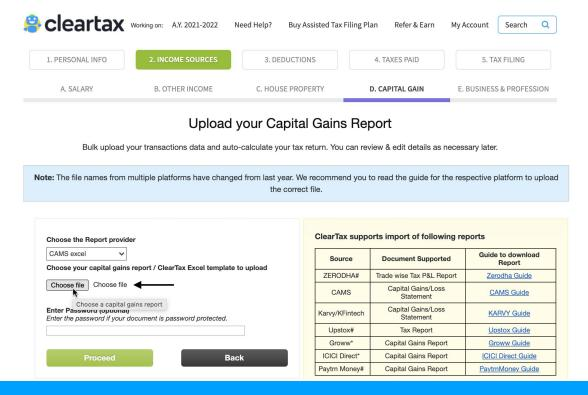




Step 11: From the dropdown under **Choose the Report provider**, select CAMS.

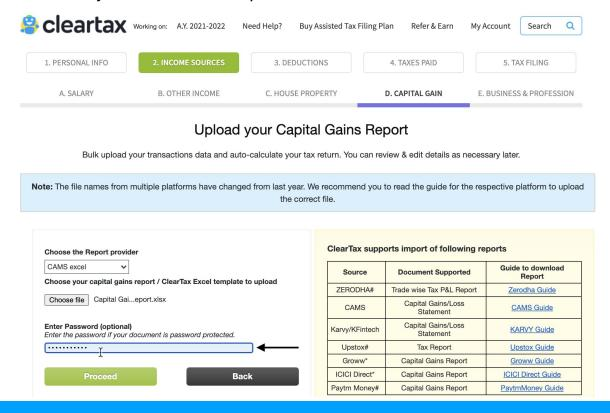


Step 12: After selecting CAMS, click on the "**Choose File**" button and select your Capital Gains report downloaded before.





Step 13: Enter the **Password** you chose for the report.



Step 14: After selecting your report, click on the **Proceed** button and you're done! Cleartax will then read your report to automatically fill details of your capital gains.

